

Agilent E1343A

# **Description**

The Agilent E1343A General-Purpose Reed Relay Multiplexer is a **B-size**, **1-slot**, **register-based Agilent VXI module** with high-voltage capability. It switches 16 channels of high, low, and guard each. This multiplexer consists of a B-size component card (labeled E1343-66201) and a screw terminal block that plugs onto the component card. The E1343A is functionally similar to the E1344A.

Tree-switched common high, low, and guard screw terminals and analog bus connections provide access to all 16 channels. This module can operate as either a single 1x16 three-wire multiplexer, two independent 1x8 three-wire multiplexers (for four-wire  $\Omega$ ), or a 1x8 six-wire multiplexer.

Refer to the Agilent Technologies Website for instrument driver availability and downloading instructions, as well as for recent product updates, if applicable.

# **Agilent E1343A**

# **16-Channel GP High-Voltage Relay Multiplexer**

**Data Sheet** 

- 1-Slot, B-size, register based
- General purpose, high-voltage relay multiplexer
- High-voltage measurements up to 250 V
- 16-channel 3-wire or 8-channel 4-wire multiplexer
- Shunt/series signal conditioning elements
- Channel scanning with Agilent DMMs

# **Configuration**

The multiplexer is arranged into two banks of eight switches, each having its own common high, low, and guard screw terminals accessible on the terminal block. Tree-switched common high, low, and guard screw terminals and analog bus connections provide access to all 16 channels. Closing the channel switches and tree switches using the SCPI command [ROUTe:]CLOSe operates the module as either a single 1x16 three-wire multiplexer, two independent 1x8 three-wire multiplexers (for four-wire  $\Omega$ ), or a 1x8 six-wire multiplexer. The E1343A component card is also used in the E1344A.

One analog bus cable is shipped with each module, making it easy to connect common outputs together for slot-adjacent modules. If you are using a B-size mainframe, Agilent E1300B or E1301B, use the analog bus cable shipped with the E1326B DMM to connect it to the multiplexer(s).

# **C-size Adapter**

For installing the E1343A in a C-size mainframe, the E1403C active adapter is recommended.

# **Product Specifications**

# Input

DC:

Maximum voltage (any terminal to any other

terminal or chassis): 250 Vdc

AC rms:

Maximum voltage (any terminal to any other

terminal or chassis): 250 V rms

Maximum current (per channel common,

non-inductive): 50 mA

Maximum power per

channel: 1 VA

### DC

Maximum thermal offset per channel, differential

**Hi-Lo**: 10 μV

Closed channel resistance:  $100 \Omega \pm 10\%$ 

Insulation resistance

(between any two points):  $10E9 \Omega$ 

Insulation resistance

(Hi to Lo, power off): n/a



# AC

Minimum bandwidth

(-3 dB, 50  $\Omega$  source/load): 10 MHz (protection resistors shorted)

Crosstalk (channel-to-

channel):

100 kHz: -80 dB 10 MHz: -40 dB Both: n/a

**Closed channel** 

<150 pF Hi-Lo, <150 pF Lo-Guard, <2000 pF capacitance:

Guard-Chassis

# **General Characteristics**

Relays: Reed relays

Break-before-make

Power down state: Relays open on power down Power up state: Relays open on power up

Minimum relay life:

No load: 10E8 operations Rated load: 10E7 operations

Screw terminal wire size: 16 to 26 AWG (1.5, 1.2, 0.9, 0.75, 0.5 mm)

Scanning rate: 350 channels/s typ.

# **VXI Characteristics**

VXI device type: Register based, A16, slave only

Size: В Slots: 1 **Connectors:** P1 **Shared memory:** None VXI busses: None

C-size compatibility: Requires E1403C

#### **Instrument Drivers**

See the Agilent Technologies Website (http://www.agilent.com/find/ inst\_drivers) for driver availability and downloading.

Yes

**Command module** 

Downloadable firmware:

**Command module** 

A.06 firmware rev: I-SCPI Win 3.1: Yes I-SCPI Series 700: Yes C-SCPI LynxOS: Yes C-SCPI Series 700: Yes **Panel Drivers:** Yes VXI*plug&play* Win Yes

Framework:

VXI*plug&play* Win 95/NT

Framework:

VXI plug&play HP-UX

Framework: No

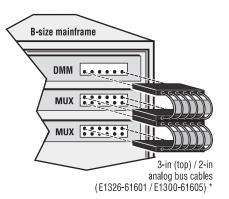
Module Current			
	I <sub>PM</sub>	I <sub>DM</sub>	
+5 V:	0.2	0.01	
+12 V:	0.13	0.01	
–12 V:	0	0	
+24 V:	0	0	
–24 V:	0	0	
–5.2 V	0	0	
–2 V:	0	0	

## Cooling/Slot

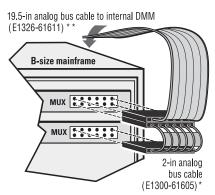
Watts/slot: 1.00  $\Delta P \text{ mm H}_20$ : 0.02 Air Flow liter/s: 0.10

# **Ordering Information**

Description	Product No.	
16-Channel High Voltage Relay Multiplexer	E1343A	
Service Manual	E1343A 0B3	
E1343A Screw Terminal Module	E1343-80001	



Analog bus cables for MUX-to-MUX and MUX-to-multimeter connections



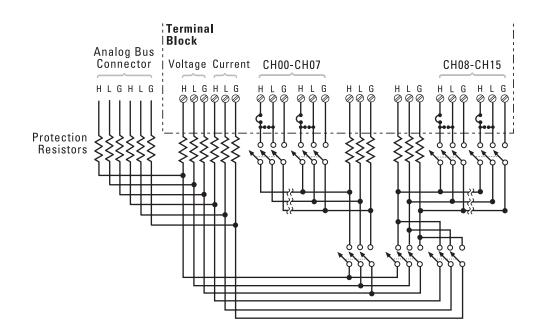
- \* DMM-to-MUX and MUX-to-MUX analog bus cables are provided with the purchase of the DMM and MUX modules respectively.
- \*\* 19.5-in analog bus cable is provided with purchase of E1300/01B Series B mainframe with internal DMM option.

Analog bus cables for MUX-to-MUX and MUX-to-multimeter connections

# Regular Manager Manage

**Signal Conditioning Components/Current Shunt** 

# E1343A Circuit Diagram



#### **Related Literature**

2000 Test System and VXI Catalog CD-ROM,
Agilent Pub. No. 5980-0308E (detailed specifications for VXI products)

2000 Test System and VXI Catalog, Agilent Pub. No. 5980-0307E (overview of VXI products )

1998 Test System and VXI Products Data Book, Agilent Pub. No. 5966-2812E

#### **Online**

Internet access for Agilent product information, services and support www.aqilent.com/find/tmdir

VXI product information www.agilent.com/find/vxi

Defense Electronics Applications www.agilent.com/find/defense ATE

Agilent Technologies VXI Channel Partners www.agilent.com/find/vxichanpart

Agilent Technologies' HP VEE Application Website www.agilent.com/find/vee

Agilent Technologies Data Acquisition and Control Website www.agilent.com/find/data acq

Agilent Technologies Instrument Driver Downloads www.agilent.com/find/inst\_drivers

Agilent Technologies Electronics Manufacturing Test Solutions www.agilent.com/go/manufacturing

Get assistance with all your test and measurement needs at www.agilent.com/find/assist or check your local phone book for the Agilent office near you.

# Agilent Technologies' test and measurement service/support commitment

Agilent strives to maximize the value our test and measurement products give you, while minimizing your risk and service/support problems. We work to ensure that each product is realistically described in the literature, meets its stated performance and functionality, has a clearly stated global warranty, and is supported at least five years beyond its production life. Our extensive self-help tools include many online resources (www.agilent.com).

Experienced Agilent test engineers throughout the world offer practical recommendations for product evaluation and selection. After you purchase an Agilent product, they can provide no-charge assistance with operation verification and basic measurement setups for advertised capabilities. To enhance the features, performance, and flexibility of your test and measurement products—and to help you solve application challenges—Agilent offers free or extra-cost product options and upgrades, and sell expert engineering, calibration, and other consulting services.

#### Phone or Fax

#### **United States:**

(tel) 1 800 829 4444

#### Canada:

(tel) 1 877 894 4414 (fax) (905) 282 6495

#### China

(tel) 800 810 0189 (fax) 800 820 2816

#### Europe

(tel) (31 20) 547 2323 (fax) (31 20) 547 2390

#### Japan

(tel) (81) 426 56 7832 (fax) (81) 426 56 7840

#### Korea

(tel) (82 2) 2004 5004 (fax) (82 2) 2004 5115

# Latin America:

(tel) (305) 269 7500 (fax) (305) 269 7599

### Taiwan:

(tel) 0800 047 866 (fax) 0800 286 331

#### **Other Asia Pacific Countries:**

(tel) (65) 6375 8100 (fax) (65) 6836 0252 (e-mail) tm\_asia@agilent.com

Data Subject to Change © Agilent Technologies, Inc. 2000 Printed in the U.S.A. May 1, 2004 5965-5599E

